HOW TO MAKE OREO CRUNCH BARS

BY MS. REAGAN'S 3RD GRADE CLASS

STEP 1: FIND A RECIPE


Ingredients

- 34 OREO Cookies, divided
- 1/4 cup (1/2 stick) butter or margarine, melted
- 1 jar (7 oz.) marshmallow creme
- 3 oz. semi-sweet baking chocolate, chopped
- 1/3 cup chopped walnuts




STEP 2: GATHER THE INGREDIENTS











STEP 3: PREHEAT THE OVEN






STEP 4: CRUSH THE OREOS AND MIX WITH BUTTER








STEP 5: PRESS THE CRUMBS INTO A PAN




STEP 6: ADD THE MARSHMALLOW CREAM ON TOP OF THE CRUMBS







STEP 7: SPRINKLE ON CHOCOLATE, WALNUTS, AND EXTRA OREOS

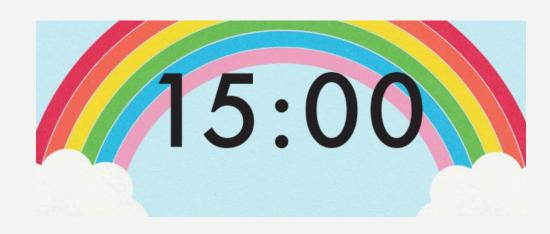







STEP 8: BAKE FOR 15 MINUTES







STEP 9: ENJOY!!



