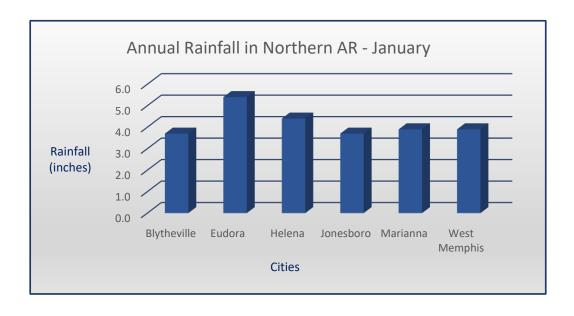
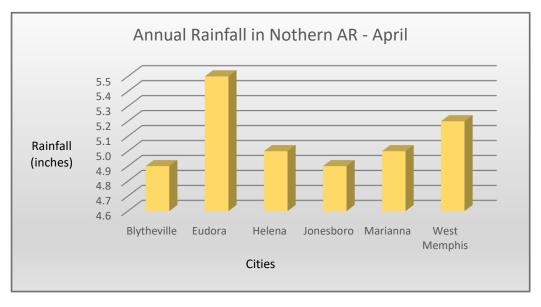
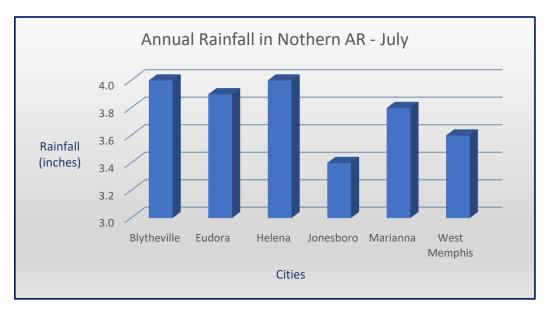
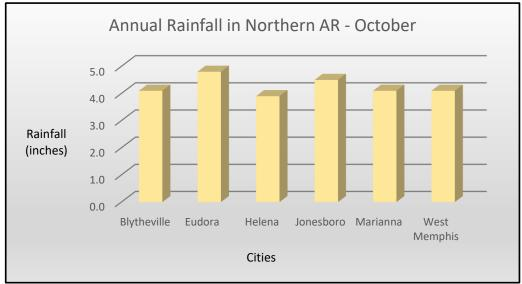
## Annual Rainfall in Nothern Arkansas in Inches

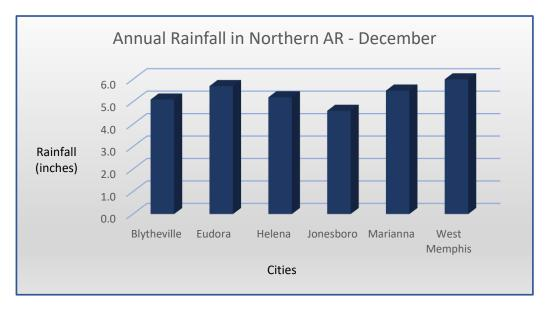
Cities	January	April	July	October	December	City Average
Blytheville	3.7	4.9	4.0	4.1	5.1	4.4
Eudora	5.4	5.5	3.9	4.8	5.7	5.1
Helena	4.4	5.0	4.0	3.9	5.2	4.5
Jonesboro	3.7	4.9	3.4	4.5	4.6	4.2
Marianna	3.9	5.0	3.8	4.1	5.5	4.5
West Memphis	3.9	5.2	3.6	4.1	6.0	4.6
Month Average	21.8	26.2	19.7	22.1	27.1	23.4



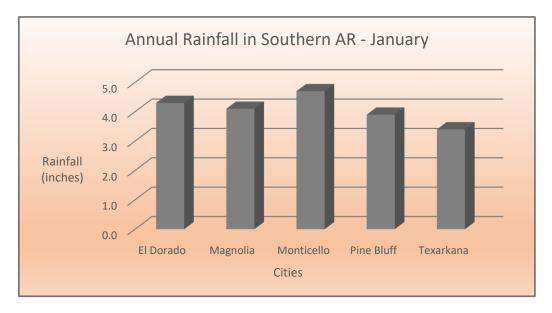


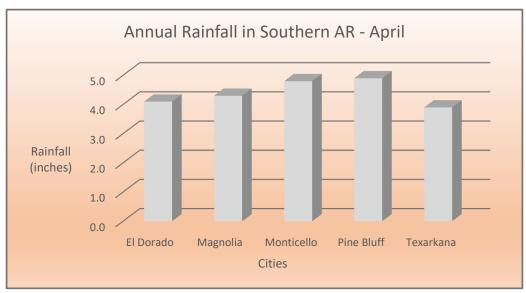


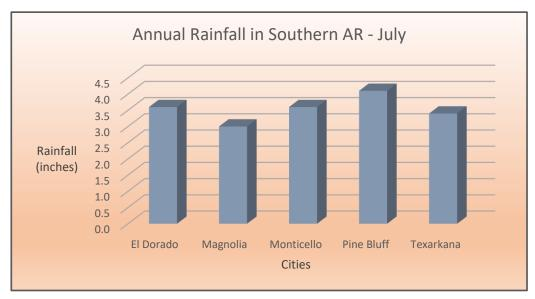


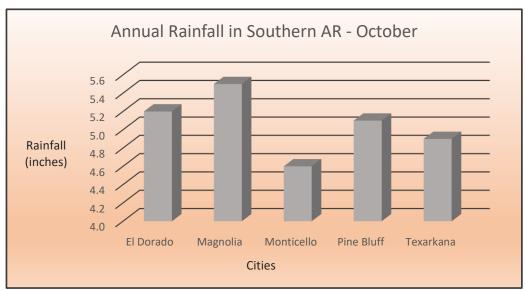


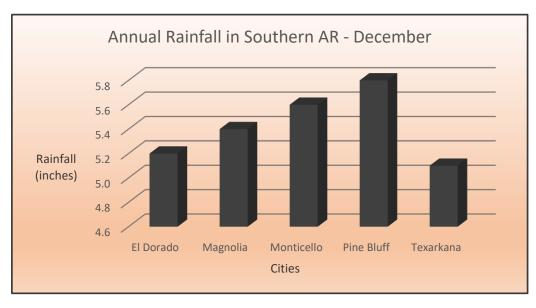
Annual Rainfall in Southern Arkansas in Inches							
Cities	January	April	July	October	December	City Average	
El Dorado	4.3	4.1	3.6	5.2	5.2	4.5	
Magnolia	4.1	4.3	3.0	5.5	5.4	4.5	
Monticello	4.7	4.8	3.6	4.6	5.6	4.7	
Pine Bluff	3.9	4.9	4.1	5.1	5.8	4.8	
Texarkana	3.4	3.9	3.4	4.9	5.1	4.1	
Month Average	17.7	18.9	15.0	21.4	23.0	19.2	



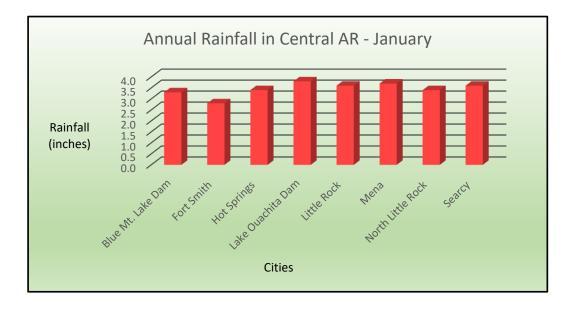


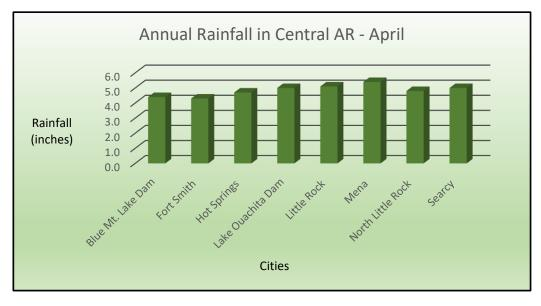


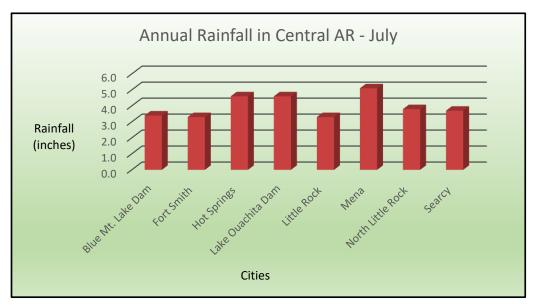


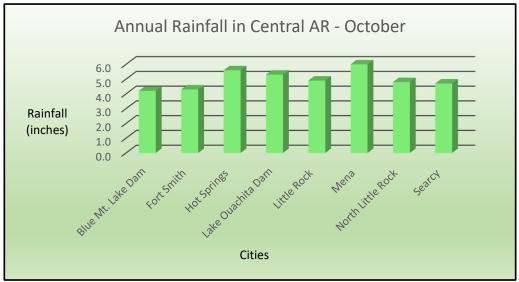


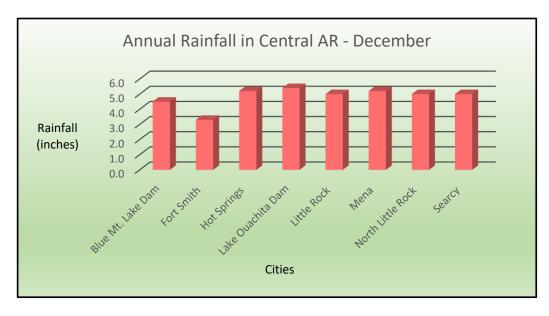
Annual Rainfall in Central Arkansas in Inches							
Cities	January	April	July	October	December	City Average	
Blue Mt. Lake Dam	3.3	4.4	3.4	4.2	4.5	4.0	
Fort Smith	2.8	4.3	3.3	4.3	3.3	3.6	
Hot Springs	3.4	4.7	4.6	5.6	5.2	4.7	
Lake Ouachita Dam	3.8	5.0	4.6	5.3	5.4	4.8	
Little Rock	3.6	5.1	3.3	4.9	5.0	4.4	
Mena	3.7	5.4	5.1	6.0	5.2	5.1	
North Little Rock	3.4	4.8	3.8	4.8	5.0	4.4	
Searcy	3.6	5.0	3.7	4.7	5.0	4.4	
Month Average	24.5	34.3	28.6	35.7	34.2	31.5	











Comparison							
	January	April	July	October	December		
Northern	21.8	26.2	19.7	27.1	27.1		
Southern	17.7	18.9	15.0	21.4	23.0		
Central	24.5	34.3	28.6	35.7	34.2		
Monthly Average	21.3	26.5	21.1	28.1	28.1		

