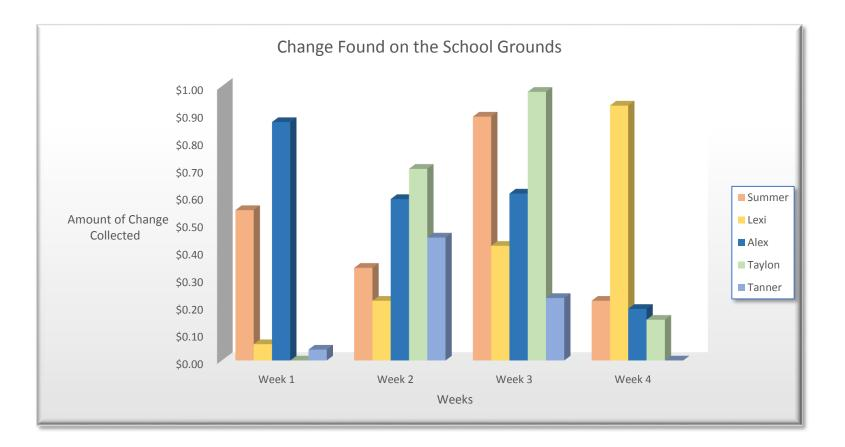
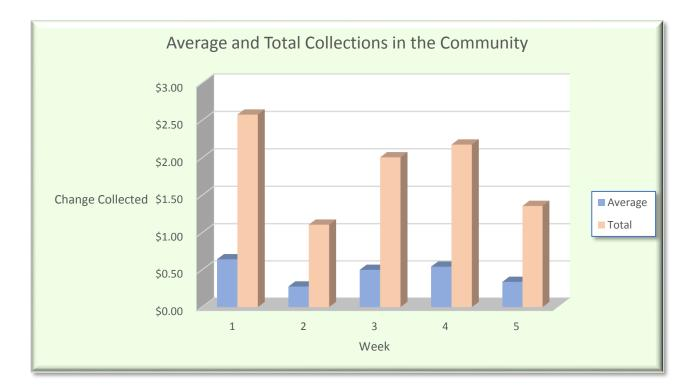
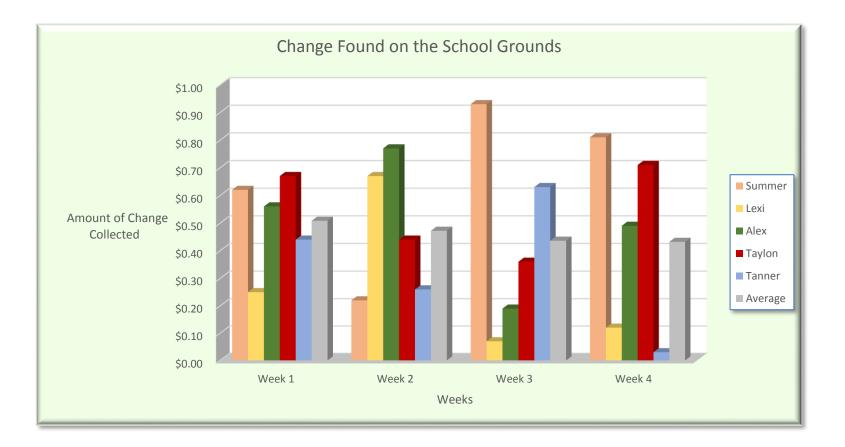
Change Found on School Grounds							
Student	Week 1	Week 2	Week 3	Week 4	Average	Total	
Summer	\$0.55	\$0.34	\$0.89	\$0.22	\$0.50	\$2.00	
Lexi	\$0.06	\$0.22	\$0.42	\$0.93	\$0.41	\$1.63	
Alex	\$0.87	\$0.59	\$0.61	\$0.19	\$0.57	\$2.26	
Taylon	\$0.00	\$0.70	\$0.98	\$0.15	\$0.46	\$1.83	
Tanner	\$0.04	\$0.45	\$0.23	\$0.00	\$0.18	\$0.72	
Total	\$1.52	\$2.30	\$3.13	\$1.49			
Average	\$ 0.30	\$ 0.46	\$ 0.63	\$ 0.30	\$0.42	\$1.69	





		Change Found in the Community							
	Student	Week 1	Week 2	Week 3	Week 4	Average	Total		
	Summer	\$0.62	\$0.22	\$0.93	\$0.81	\$0.65	\$2.58		
	Lexi	\$0.25	\$0.67	\$0.07	\$0.12	\$0.28	\$1.11		
	Alex	\$0.56	\$0.77	\$0.19	\$0.49	\$0.50	\$2.01		
	Taylon	\$0.67	\$0.44	\$0.36	\$0.71	\$0.55	\$2.18		
	Tanner	\$0.44	\$0.26	\$0.63	\$0.03	\$0.34	\$1.36		
	Total	\$2.54	\$2.36	\$2.18	\$2.16				
1	Average	\$ 0.51	\$ 0.47	\$ 0.44	\$ 0.43	\$0.46	\$1.85		





		Chang	ge Found ir	n Stores		
Student	Week 1	Week 2	Week 3	Week 4	Average	Total
Summer	\$0.23	\$0.92	\$0.97	\$0.76	\$0.72	\$2.88
Lexi	\$0.95	\$0.89	\$0.87	\$0.22	\$0.73	\$2.93
Alex	\$0.73	\$0.75	\$0.43	\$0.65	\$0.64	\$2.56
Taylon	\$0.22	\$0.58	\$0.90	\$0.87	\$0.64	\$2.57
Tanner	\$0.64	\$0.90	\$0.78	\$0.59	\$0.73	\$2.91
Total	\$2.77	\$4.04	\$3.95	\$3.09		
Average	\$ 0.55	\$ 0.81	\$ 0.79	\$ 0.62	\$0.69	\$2.77





Comparison of Change Collection							
	Area	Week 1	Week 2	Week 3	Week 4	Average	Total
	School	\$1.52	\$2.30	\$3.13	\$1.49	\$2.11	\$8.44
	Community	\$2.54	\$2.36	\$2.18	\$2.16	\$2.31	\$9.24
	Stores	\$2.77	\$4.04	\$3.95	\$3.09	\$3.46	\$13.85
	Average	\$2.28	\$2.90	\$3.09	\$2.25	\$2.63	\$10.51
	Total	\$6.83	\$8.70	\$9.26	\$6.74		\$31.53

