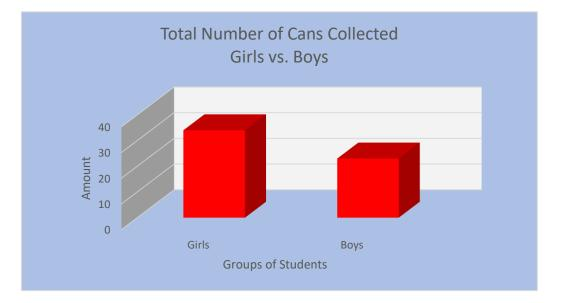
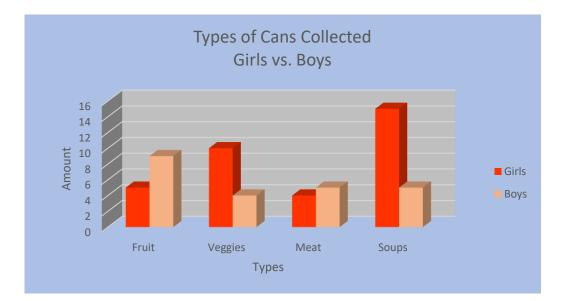
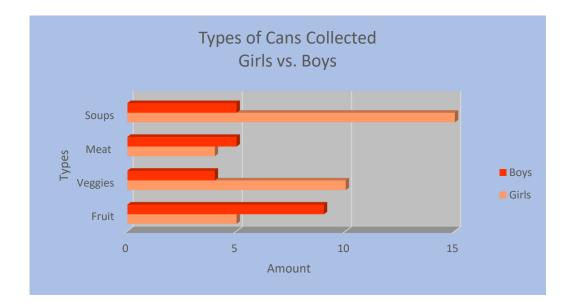
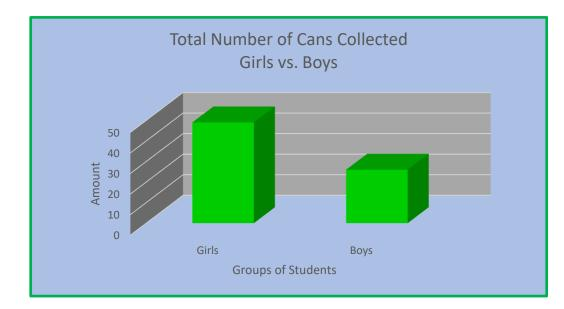
Number of Cans Collected in Mr. Pearson's Class						
Students	Fruit	Veggies	Meat	Soups	Total # of Cans	
Girls	5	10	4	15	34	
Boys	9	4	5	5	23	
Total # of Cans	14	14	9	20	57	
Weight of Cans	8	8	5	12	34.2	
Average # of Cans	7	7	5	10	29	

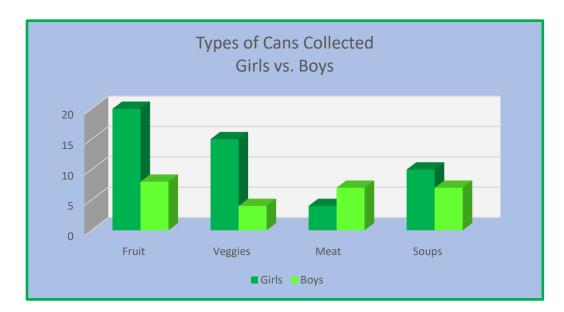


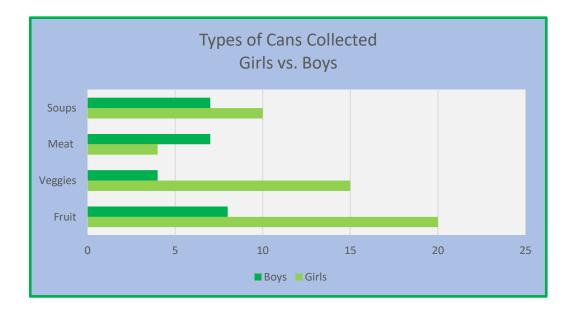




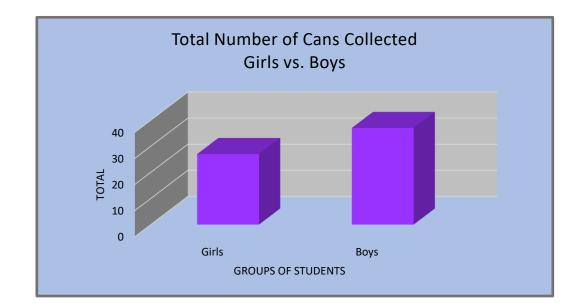
Nui	mber of Ca	ns Collected	in Ms. Blan	kenship's C	lass
Students	Fruit	Veggies	Meat	Soups	Total # of Cans
Girls	20	15	4	10	49
Boys	8	4	7	7	26
Total # of Cans	28	19	11	17	75
Weight of Cans	17	11	7	10	45
Average # of Cans	14	10	6	9	38

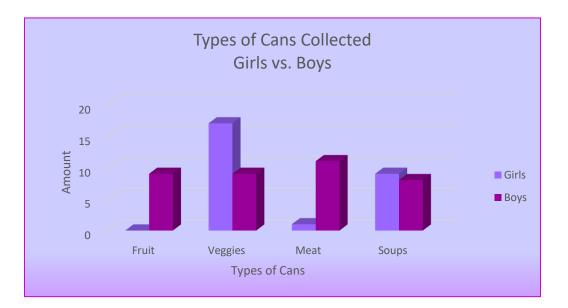


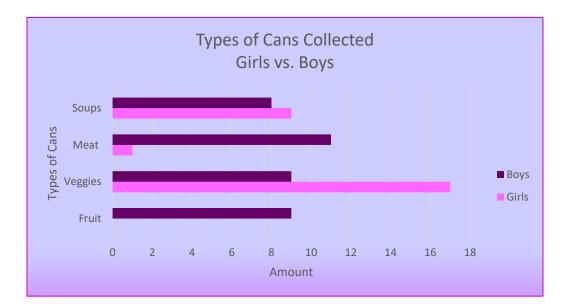




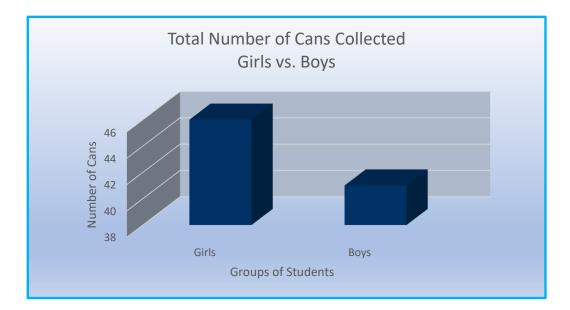
Number of Cans Collected in Ms. Kathryn's Class							
Students	Fruit	Veggies	Meat	Soups	Total # of Cans		
Girls	0	17	1	9	27		
Boys	9	9	11	8	37		
Total # of Cans	9	26	12	17	64		
Weight of Cans	5	16	7	10	38		
Average # of Cans	5	13	6	9	32		

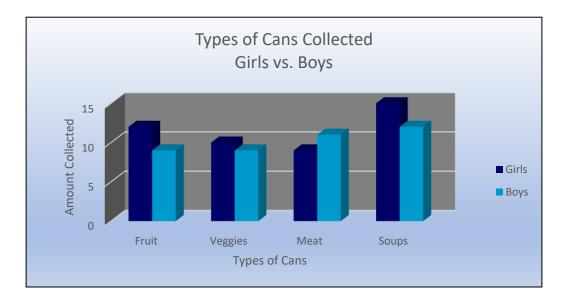


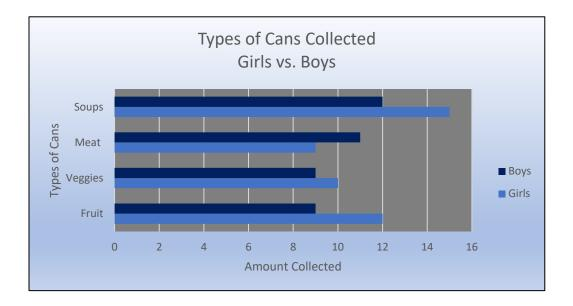




Number of Cans Collected in Ms. Hay's Class							
Students	Fruit	Veggies	Meat	Soups	Total # of Cans		
Girls	12	10	9	15	46		
Boys	9	9	11	12	41		
Total # of Cans	21	19	20	27	87		
Weight of Cans	13	11	12	16	52		
Average # of Cans	11	10	10	14	44		







ClassroomsFruitsVeggiesMeatsSoups# of Cans collectedMs. Hay's Class2119202787Ms. Blankenships's Class2819111775Mr. Pearson's Class141492057	Comparison of Cans Collected Between Classes					
Ms. Blankenships's Class 28 19 11 17 75	Classrooms	Fruits	Veggies	Meats	Soups	
Class 28 19 11 17 75	Ms. Hay's Class	21	19	20	27	87
Mr. Pearson's Class 14 14 9 20 57		28	19	11	17	75
	Mr. Pearson's Class	14	14	9	20	57
Ms. Kathryn's Class 9 26 12 17 64	Ms. Kathryn's Class	9	26	12	17	64
Total 72 78 52 81 283	Total	72	78	52	81	283

