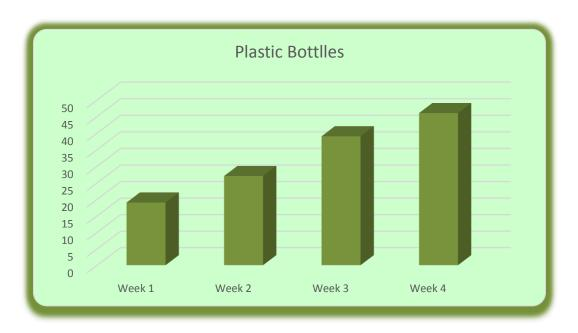
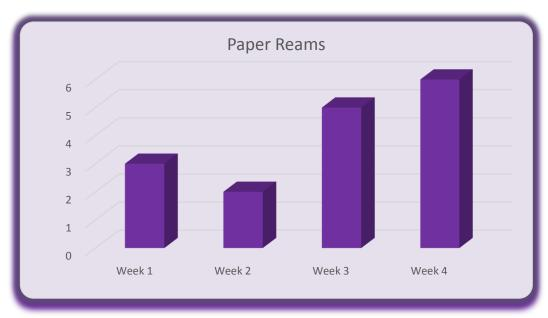
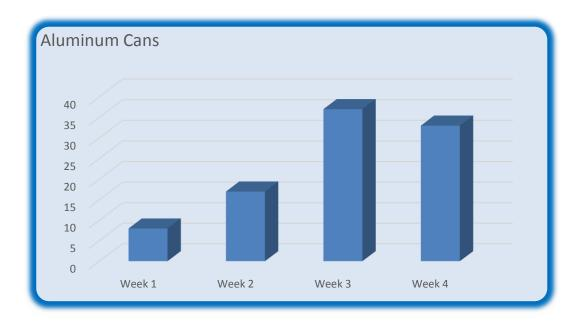
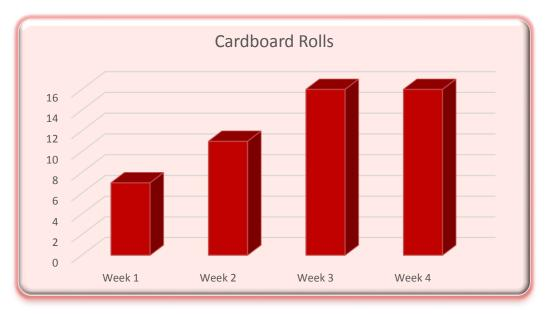
Mrs. Robert's Class						
Recycled Items	Week 1	Week 2	Week 3	Week 4	Total	
Aluminum Cans	8	17	37	33	95	
Cardboard Rolls	7	11	16	16	50	
Paper Reams	3	2	5	6	16	
Plastic Bottlles	19	27	39	46	131	
Total Items	37	57	97	101	292	





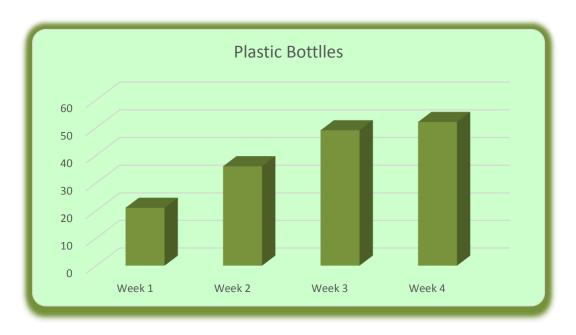


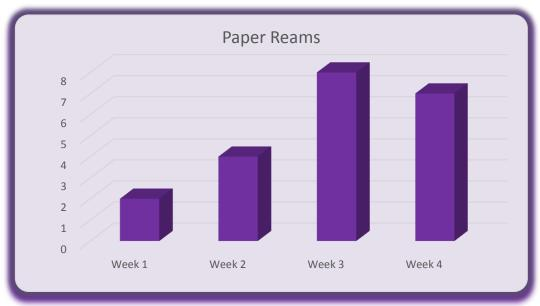


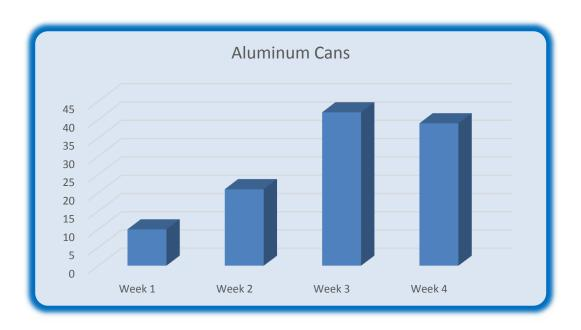


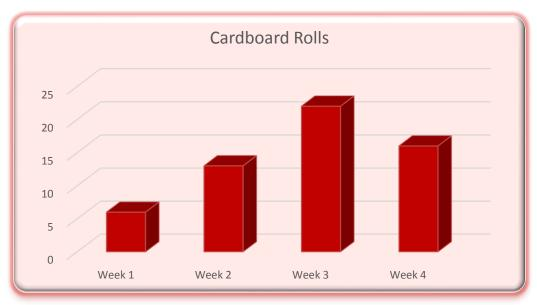
Mrs. Smith's Class						
Recycled Items	Week 1	Week 2	Week 3	Week 4	Total	
Aluminum Cans	10	21	42	39	112	
Cardboard Rolls	6	13	22	16	57	
Paper Reams	2	4	8	7	21	
Plastic Bottlles	21	36	49	52	158	
Total Items	39	74	121	114	348	





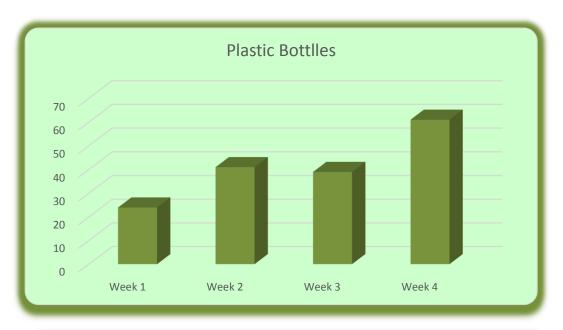


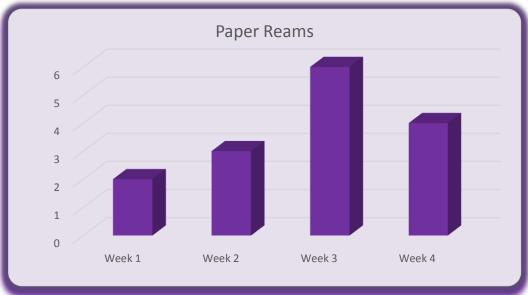


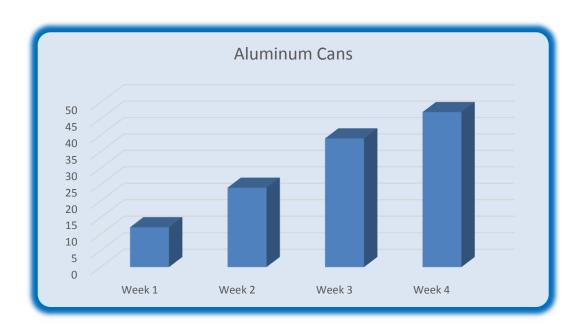


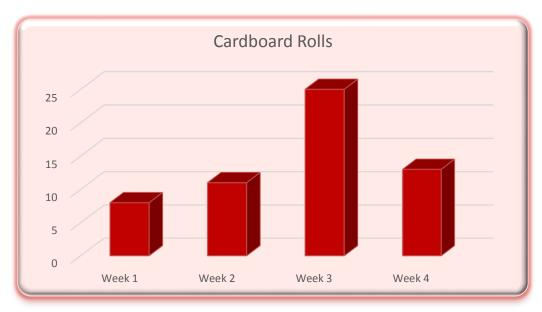
Mrs. Snyder's Class						
Recycled Items	Week 1	Week 2	Week 3	Week 4	Total	
Aluminum Cans	12	24	39	47	122	
Cardboard Rolls	8	11	25	13	57	
Paper Reams	2	3	6	4	15	
Plastic Bottlles	24	41	39	61	165	
Total Items	46	79	109	125	359	





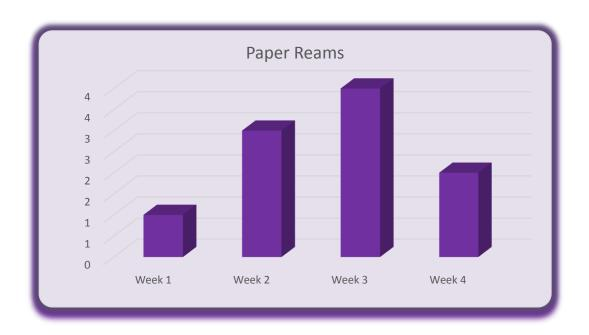


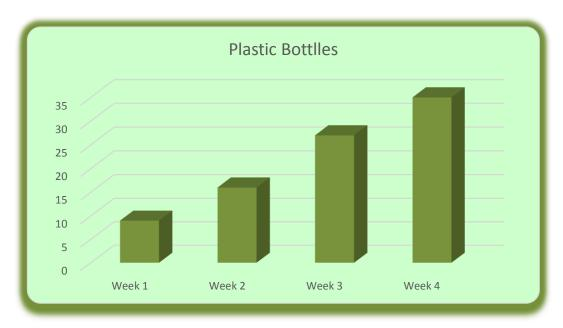


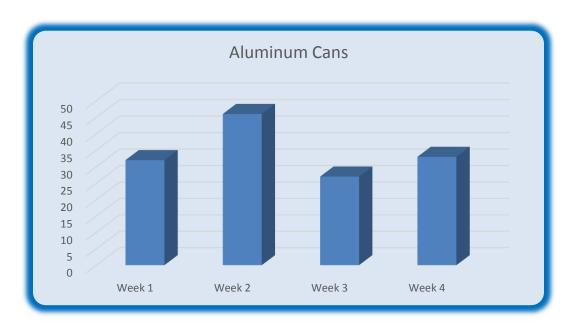


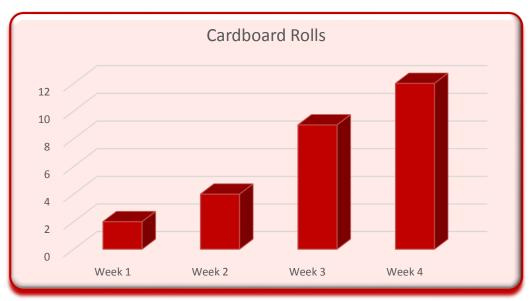
Teacher Collection						
Recycled Items	Week 1	Week 2	Week 3	Week 4	Total	
Aluminum Cans	32	46	27	33	138	
Cardboard Rolls	2	4	9	12	27	
Paper Reams	1	3	4	2	10	
Plastic Bottlles	9	16	27	35	87	
Total Items	44	69	67	82	262	











Comparisons							
Classrooms	Aluminum	Cardboard	Paper	Plastic	Totals		
Roberts	95	50	16	131	292		
Smith	112	57	21	158	348		
Snyder	122	57	15	165	359		
Teachers	138	27	10	87	262		
Totals	467	191	62	541	1261		



